### 2021-22 Texas Academic Performance Report (TAPR)

District Name: HURST-EULESS-BEDFORD ISD

Campus Name: VIRIDIAN EL

Campus Number: 220916125

2022 Accountability Rating: A

**Distinction Designations:** 


Academic Achievement in ELA/Reading

Academic Achievement in Mathematics

Academic Achievement in Science

Top 25 Percent: Comparative Closing the Gaps

Postsecondary Readiness



## Texas Education Agency 2021-22 Progress (TAPR) VIRIDIAN EL (220916125) - HURST-EULESS-BEDFORD ISD - TARRANT COUNTY

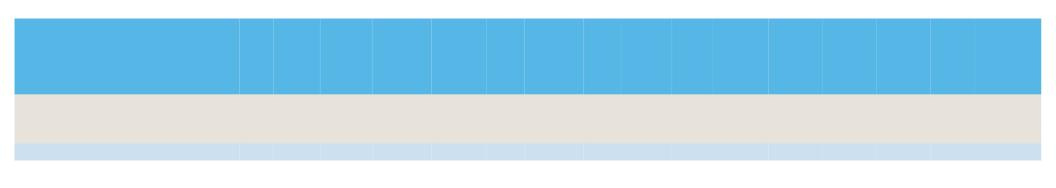
Due to the cancellation of spring 2020 STAAR, 2022 and 2019 progress data are shown.

| School African American Year State District Campus American Hispanic White Indian Asian |                |                          |          |  |
|---|----------------|--------------------------|----------|--|
|   | School State 5 | African African Higgs is | American |  |

### Texas Education Agency 2021-22 Bilingual Education/English as a Second Language (Current EB Students/EL) (TAPR) VIRIDIAN EL (220916125) - HURST-EULESS-BEDFORD ISD - TARRANT COUNTY

Due to the cancellation of spring 2020 STAAR, 2022 and 2019 School progress and STAAR progress measure data are shown.

|     |      | эн өг өрнид 2020 он | , comes, pregress am | u o m u n progra |  |
|-----|------|---------------------|----------------------|------------------|--|
|     |      |                     |                      |                  |  |
| Sch | nool |                     |                      |                  |  |
|     |      |                     |                      |                  |  |
|     |      |                     |                      |                  |  |
|     |      |                     |                      |                  |  |
|     |      |                     |                      |                  |  |
|     |      |                     |                      |                  |  |
|     |      |                     |                      |                  |  |
|     |      |                     |                      |                  |  |
|     |      |                     |                      |                  |  |
|     |      |                     |                      |                  |  |
|     |      |                     |                      |                  |  |
|     |      |                     |                      |                  |  |
|     |      |                     |                      |                  |  |
|     |      |                     |                      |                  |  |
|     |      |                     |                      |                  |  |
|     |      |                     |                      |                  |  |
|     |      |                     |                      |                  |  |
|     |      |                     |                      |                  |  |
|     |      |                     |                      |                  |  |
|     |      |                     |                      |                  |  |
|     |      |                     |                      |                  |  |
|     |      |                     |                      |                  |  |
|     |      |                     |                      |                  |  |
|     |      |                     |                      |                  |  |
|     |      |                     |                      |                  |  |
|     |      |                     |                      |                  |  |
|     |      |                     |                      |                  |  |
|     |      |                     |                      |                  |  |
|     |      |                     |                      |                  |  |
|     |      |                     |                      |                  |  |



# Texas Education Agency 2021-22 STAAR Participation (TAPR) VIRIDIAN EL (220916125) - HURST-EULESS-BEDFORD ISD - TARRANT COUNTY

|  | State | District | Campus | African<br>American | Hispanic | White | American<br>Indian |    | Pacific<br>Islander |     | Special<br>Ed<br>(Current) | Ed | Continu-<br>ously<br>Enrolled | ously | Econ<br>Disadv | EB EL<br>(Current<br>&<br>Monitored) |
|--|-------|----------|--------|---------------------|----------|-------|--------------------|----|---------------------|-----|----------------------------|----|-------------------------------|-------|----------------|--------------------------------------|
| Not Included in Accountability: Other Exclusions | 0%    | 1%       | 0%     | 0%                  | 0%       | 0%    | -                  | 0% | -                   | 0%  | *                          | *  | 0%                            | 0%    | 0%             | 0%                                   |
| Not Tested                                       | 13%   | 5%       | 1%     | 0%                  | 0%       | 0%    | -                  | 0% | -                   | 17% | *                          | *  | 2%                            | 0%    | 0%             | 0%                                   |
| Absent   | 2%    | 2%       | 0%     | 0%                  | 0%       | 0%    | -                  | 0% | -                   | 0%  | *                          | *  | 0%                            | 0%    | 0%             | 0%                                   |
| Other  | 10%   | 3%       | 1%     | 0%                  | 0%       | 0%    | -                  | 0% | -                   | 17% | *                          | *  | 2%                            | 0%    | 0%             | 0%                                   |

<sup>\*</sup> Indicates results are masked due to small numbers to protect student confidentiality.

<sup>-</sup> Indicates there are no students in the group.

## Texas Education Agency 2021-22 Graduation Profile (TAPR) VIRIDIAN EL (220916125) - HURST-EULESS-BEDFORD ISD - TARRANT COUNTY

|                    | Campus<br>Count | Campus<br>Percent | District<br>Count | State<br>Count |
|--------------------|-----------------|-------------------|-------------------|----------------|
| Graduates (2020-21 |                 |                   |                   |                |
|                    |                 |                   |                   |                |
|                    |                 |                   |                   |                |
|                    |                 |                   |                   |                |
|                    |                 |                   |                   |                |
|                    |                 |                   |                   |                |
|                    |                 |                   |                   |                |
|                    |                 |                   |                   |                |
|                    |                 |                   |                   |                |
|                    |                 |                   |                   |                |
|                    |                 |                   |                   |                |
|                    |                 |                   |                   |                |
|                    |                 |                   |                   |                |
|                    |                 |                   |                   |                |
|                    |                 |                   |                   |                |
|                    |                 |                   |                   |                |

#### Texas Education Agency 2021-22 College, Career, and Military Readiness (CCMR) (TAPR) VIRIDIAN EL (220916125) - HURST-EULESS-BEDFORD ISD - TARRANT COUNTY


There is no data for this campus.

## Texas Education Agency 2021-22 CCMR-Related Indicators (TAPR) VIRIDIAN EL (220916125) - HURST-EULESS-BEDFORD ISD - TARRANT COUNTY

There is no data for this campus.

## Texas Education Agency 2021-22 Other Postsecondary Indicators (TAPR) VIRIDIAN EL (220916125) - HURST-EULESS-BEDFORD ISD - TARRANT COUNTY

There is no data for this campus.



### Texas Education Agency 2021-22 Staff Information (TAPR) VIRIDIAN EL (220916125) - HURST-EULESS-BEDFORD ISD - TARRANT COUNTY

|   | Campus        |        |          |          |  |
|---|---------------|--------|----------|----------|--|
| Staff Information                         | Count/Average |        | District | State    |  |
|   |               |        |          |          |  |
| Total Staff                               | 51.7          | 100.0% | 100.0%   | 100.0%   |  |
|   |               |        |          |          |  |
| Professional Staff:                       | 47.2          | 91.3%  | 67.7%    | 64.1%    |  |
| Teachers                                  | 38.9          | 75.3%  | 53.3%    | 49.3%    |  |
| Professional Support                      | 6.3           | 12.2%  | 10.5%    | 10.7%    |  |
| Campus Administration (School Leadership) | 2.0           | 3.9%   | 2.8%     | 2.9%     |  |
| Educational Aides:                        | 4.5           | 8.7%   | 8.7%     | 11.1%    |  |
| Librarians and Counselors (Headcount):    |               |        |          |          |  |
| Full-time Librarians                      | 1.0           | n/a    | 25.0     | 4,194.0  |  |
| Part-time Librarians                      | 0.0           | n/a    | 0.0      | 607.0    |  |
| Full-time Counselors                      | 1.0           | n/a    | 45.0     | 13,550.0 |  |
| Part-time Counselors                      | 0.0           | n/a    | 0.0      | 1,176.0  |  |
|   |               |        |          |          |  |
| Total Minority Staff:                     | 17.5          | 33.8%  | 33.2%    | 52.1%    |  |
| Teachers by Ethnicity:                    |               |        |          |          |  |
| African American                          | 1.0           | 2.6%   | 7.6%     | 11.2%    |  |
| Hispanic                                  | 10.0          | 25.7%  | 14.2%    | 28.9%    |  |
| White                                     | 24.9          | 64.0%  | 74.4%    | 56.4%    |  |
| American Indian                           | 0.0           | 0.0%   | 0.7%     | 0.3%     |  |
| Asian                                     | 3.0           | 7.7%   | 2.2%     | 1.9%     |  |
| Pacific Islander                          | 0.0           | 0.0%   | 0.2%     | 0.1%     |  |
| Two or More Races                         | 0.0           | 0.0%   | 0.6%     | 1.2%     |  |
| Teachers by Sex:                          |               |        |          |          |  |
| Males                                     | 2.9           | 7.3%   | 19.0%    | 24.1%    |  |
| Females                                   | 36.1          | 92.7%  | 81.0%    | 75.9%    |  |
| Teachers by Highest Degree Held:          |               |        |          |          |  |
| No Degree                                 | 0.0           | 0.0%   | 0.4%     | 1.4%     |  |
| Bachelors                                 | 29.0          | 74.5%  | 65.5%    | 72.6%    |  |
| Masters                                   | 8.9           | 22.9%  | 33.0%    | 25.2%    |  |
| Doctorate                                 | 1.0           | 2.6%   | 1.1%     | 0.8%     |  |
| Teachers by Years of Experience:          |               |        |          |          |  |
| Beginning Teachers                        | 0.0           | 0.0%   | 4.1%     | 7.9%     |  |
| 1-5 Years Experience                      | 13.0          | 33.4%  | 22.3%    | 26.7%    |  |
| 6-10 Years Experience                     | 8.0           | 20.6%  | 24.5%    | 20.6%    |  |
| 11-20 Years Experience                    | 13.9          |        |          |          |  |

#### Texas Education Agency 2021-22 Staff Information (TAPR)